

BAVARIA WITH DECORATIVE FRONT PANEL

Low noise and low power exhaust axial fan with air flow up to 155 m³/h



Air flow: up to 155 m³/h 43 l/s



Power: from 8 W SFP: from $0.33 \, \text{W/l/s}$



Noise level: from 27 dBA



Features





- Continuous or periodic exhaust ventilation of bathroom, showers, kitchens and other residential premises.
- Wall and ceiling mounting.
- Modern design and aesthetic look.
- The casing, impeller and the front panel are made of high-quality and UV-resistant ABS plastic.
- The aerodynamic design of the impeller ensures high air flow and low noise level.
- The fan outlet pipe incorporates specially designed air rectifiers to reduce air turbulence, noise level and increase air pressure.
- The fan is equipped with a specially designed backdraft damper to prevent back flow and heat losses during the fan standby.
- o Ventilation shaft mounting or connection to ∅ 100 mm and ∅ 125 mm air ducts.

Motor



- Reliable motor with low energy demand.
- Designed for continuous operation and requires no maintenance.
- Equipped with overheating protection.
- Equipped with ball bearings.

Options (1)







Model	Bavaria 100 / Bavaria 100 (220-240V/60Hz) / Bavaria 125					
Option	S	Т	TR	ST	н	SH
Pull cord switch	•			•		•
Turn-on delay timer			•	•	•	•
Turn-off delay timer		•	•	•	•	•
Humidity sensor					•	•

- o Turn-on delay timer
 - Turn-on delay time of 45 seconds.
- o Turn-off delay timer
 - Adjustable delay from 2 to 30 minutes.
- Humidity sensor
 - Humidity sensor activation threshold is adjustable from 60 % to 90 %.

Control

Manual:

- The fan is operated via a light switch (not included in the delivery set).
- The fan is operated via the built-in pull cord switch «S» (option).

- By the MCD 60/0.3 electronic control unit. The control unit is supplied separately.
- o By the timer (option). When the fan is turned on by the external switch, the turn-on delay timer is activated for 10 seconds up to 2 minutes. After the external switch is turned off, the fan keeps operating for a set turn-off delay time period, adjustable from 2 to 30 minutes.
- By the timer and the humidity sensor (option). If the humidity level in the room exceeds the set value (60-90 %), the fan switches on automatically and operates until the humidity level drops to the standard level. Then the fan continues operating within the time period according to the turn-off delay timer setting (from 2 to 30 minutes) and shuts down.






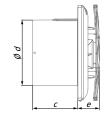
BAVARIA

WITH DECORATIVE FRONT PANEL

Overall dimensions and mounting

- The fan is installed directly into the ventilation shaft.
- Flexible duct connection is recommended in case of the remote ventilation shaft location. The air duct is connected to the fan exhaust spigot with a clamp.
- Fixation to the wall or ceiling with screws.





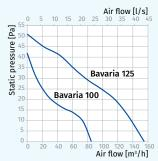
Dimensions [mm]	□а	С	Ø d	е
Bavaria 100	180	79	99	38
Bavaria 125	180	85	124	41

Designation key			
Bavaria	100	(220-240V/60Hz)	Н
Model	Spigot diameter	Frequency 60 Hz	Option

Technical data

Model	Bavaria 100	Bavaria 100 (220-240V/60Hz)	Bavaria 125
Voltage [V]	220-240	220-240	220-240
Frequency [Hz]	50	60	50
Power [W]	8	8	18
Current [A]	0.05	0.05	0.11
RPM [min ⁻¹]	2000	2000	2200
Air flow [m³/h (l/s)]	85 (24)	85 (24)	155 (43)
SFP [W/l/s]	0.33	0.33	0.42
Sound pressure level [dBA]*	27	27	32
Weight [kg]	0.51	0.51	0.75

* Sound pressure level measured in free space at a distance of 3 meters from the fan.









Application example



RESIDENTIAL VENTILATION | 2021 33